

| NUMBER 077 (REV 1, 01/29/2016) | DATE December 2014 |
|-----------------------------------|-----------------------------------------|
| ELE | Multiple Models (see table on Pg. 6) |
| GROUP | MODEL |

TECHNICAL SERVICE BULLETIN

SUBJECT: REAR VIEW CAMERA DIAGNOSIS/REPLACEMENT

* NOTICE

This bulletin has been revised to include additional information. New/revised sections of this bulletin are indicated by a black bar in the margin area.

This bulletin provides information to diagnose and/or replace the rear view camera of some Kia vehicles (see table on Pg. 6 for specific models and production dates) which may exhibit inadequate image quality from the rear view camera. Possible concerns include:

- Blurry image quality
- Foreign material intrusion (i.e. water, dust, etc.)
- Intermittent operation from the rear view camera
- Missing on-screen parking guidelines/black or blank AVN screen when in reverse

Diagnose the concerns above using the information in this bulletin and, if necessary, replace the rear view camera with an improved part by following the applicable service procedure on KGIS.

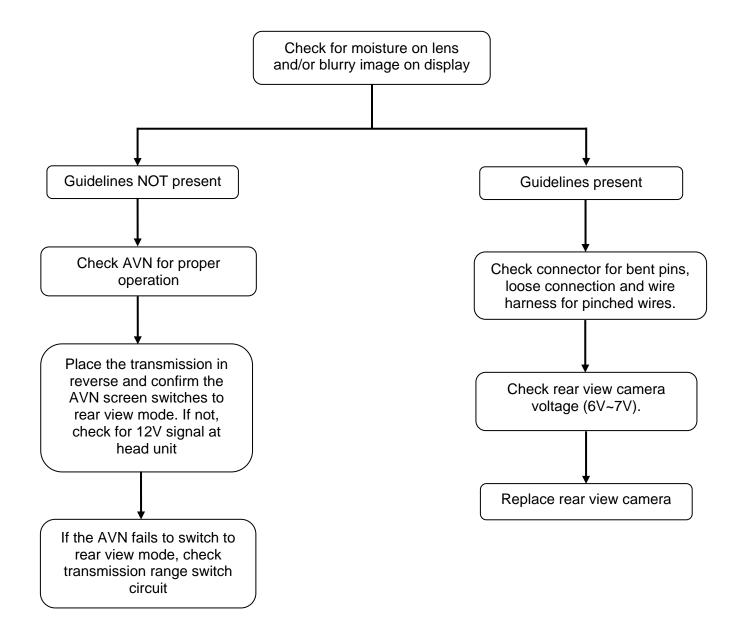


File Under: <Electrical>

☑ Service Advisors ☑ Technicians ☑ Body Shop Manager ☑ Fleet Repair

REAR VIEW CAMERA DIAGNOSIS/REPLACEMENT

Diagnostic Flowchart:




SUBJECT: REAR VIEW CAMERA DIAGNOSIS/REPLACEMENT

Camera Lens Inspection:

 Inspect the rear view camera lens for signs of damage due to impact from foreign object. If damage consistent with an impact is found, no further diagnosis is required.

* NOTICE

Lens damage due to impact is not considered a warrantable repair.




Water Intrusion:

- 1. Check for blurry image quality on the AVN screen.
- 2. Inspect the rear view camera lens for signs of condensation forming on the inner surface of the lens and/or possible discoloration or water stains.
- If water intrusion is evident, replace the rear camera module by referring to the applicable service procedure on KGIS.



Intermittent Operation:

- For customer complaints related to intermittent operation from the rear view camera, perform the following checks:
 - Confirm the parking guidelines are displayed on the AVN screen. If the guidelines are present and the vehicle owner resides in an area with high humidity, snow or rain, replace the rear view camera with an improved part.



* NOTICE

For concerns related to intermittent operation, always try to duplicate the customer concern, prior to replacing the rear view camera.

REAR VIEW CAMERA DIAGNOSIS/REPLACEMENT


Missing Parking Guide Lines/Black or Blank AVN Screen:

1. If the AVN screen is missing the Parking Guide Lines or displays a black or blank screen, check the AVN system for proper operation:

* NOTICE

Missing parking guide lines or a black/blank AVN screen are conditions indicative of an AVN system malfunction, or harness issue related to that system, and not a rear view camera module concern.

- 2. If the AVN system is functioning properly, perform the following checks:
 - Check the rear view camera wiring harness for pinched or damaged wires.
 - Place the transmission in reverse and confirm the AVN screen switches to rear view mode. If not, check for 12V signal at head unit.
 - If no 12V signal is found at head unit, check the transmission range switch circuit.



SUBJECT: REAR VIEW CAMERA DIAGNOSIS/REPLACEMENT

REQUIRED PART:

| Model | Part Name | Part Number |
|--------------------------|------------------|----------------------------------------------------------------------------------------------------------------------------------------------------------------------------------------------------------------------------------------------------------------------------------------------------------------|
| Sorento (XMa) | Rear View Camera | 95760 2P202FFF |
| Sorento (XMa) F/L | | 95760 2P600FFF |
| Optima (TF, QF & TF HEV) | | 95760 2T002FFF |
| Forte (YD) 5 Dr. | | 95760 A7700FFF |
| Forte (YD) 4 Dr. | | 95760 A7000FFF |
| Sportage (SL) | | 95750 3W101FFF 95750 3W121FFF |
| Cadenza (VG) | | 95760 E8000FFF |
| Rio (UB) 5DR | | 95760 1W310FFF |
| Rio (UB) 4DR | | 95760 1W510ABTFF 95760 1W510BEGFF 95760 1W510BLAFF 95760 1W510DBSFF 95760 1W510DYSFF 95760 1W510EU2FF 95760 1W510FDPFF 95760 1W5103DFFF 95760 1W510JDFFF |
| Soul (AM) | | 95760 2K1001DFF 95760 2K1001EFF 95760 2K1003DFF 95760 2K1009HFF 95760 2K100BD5FF 95760 2K100DT9FF 95760 2K100I2FF 95760 2K100I7FF 95760 2K100IMFF 95760 2K1011EFF 95760 2K1013DFF 95760 2K1019HFF 95760 2K1019HFF 95760 2K10112FF 95760 2K101I7FF 95760 2K101I7FF |

REAR VIEW CAMERA DIAGNOSIS/REPLACEMENT

AFFECTED VEHICLE PRODUCTION RANGE:

| Model/Model Year | *Production Date Range | | | |
|---------------------|--------------------------------------|--|--|--|
| Sorento (XMa) | October 03, 2011 ~ January 31, 2013 | | | |
| Sorento (XMa) (F/L) | December 17, 2012 ~ July 23, 2014 | | | |
| Optima (TF) | April 03, 2011 ~ August 23, 2013 | | | |
| Optima (QF) | August 09, 2011 ~ September 27, 2013 | | | |
| Optima (TF HEV) | August 09, 2011 ~ December 12, 2013 | | | |
| Forte (YD) 5DR | October 14, 2013 ~ June 15, 2015 | | | |
| Forte (YD) 4DR | February 18, 2013 ~ May 21, 2015 | | | |
| Sportage (SL) | December 1, 2011 ~ April 21, 2015 | | | |
| Cadenza (VG) | February 1, 2013 ~ January 23, 2015 | | | |
| Rio (UB) 5DR | August 16, 2011 ~ May 7, 2015 | | | |
| Rio (UB) 4DR | November 1, 2011 ~ May 7, 2015 | | | |
| Soul (AM) | June 16, 2011 ~ September 30, 2013 | | | |

^{*}NOTE: Do not use this repair procedure on vehicles outside the specific production date ranges.

WARRANTY INFORMATION:

N Code = M13 C Code = ZZ3

| Claim Type | Causal P/N | Qty. | Repair Description | Labor Op Code | Op Time | Replacement P/N | Qty. |
|---------------|-----------------------------------------|------|----------------------------------------------------------|------------------|------------|---------------------------------|------|
| | 95760 2P201 Sorento (XMa) | 0 | (ELE 077) Rear view camera Inspect & Replace | 95760F01 | 0.6 M/H | Refer to Parts Table (Pg. 5) | 1 |
| | 95760 2T001 Optima (QF/TF/TF HEV) | | | | 0.6 M/H | | |
| | 95760 A7000 Forte (YD) | | | | 0.3 M/H | | |
| W | 95750 3W100 Sportage (SL) | | | | 0.4 M/H | | |
| | 95760 1W310 Rio (UB) | | | | 0.4 M/H | | |
| | 95760 B2000 Soul (AM) | | | | 0.3 M/H | | |
| | 95760 E8100 Cadenza (VG) | | | | 0.4 M/H | | |