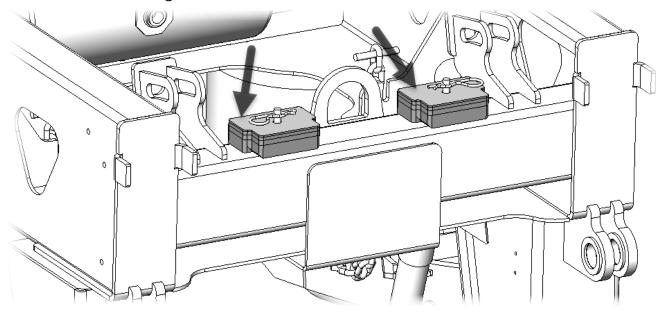


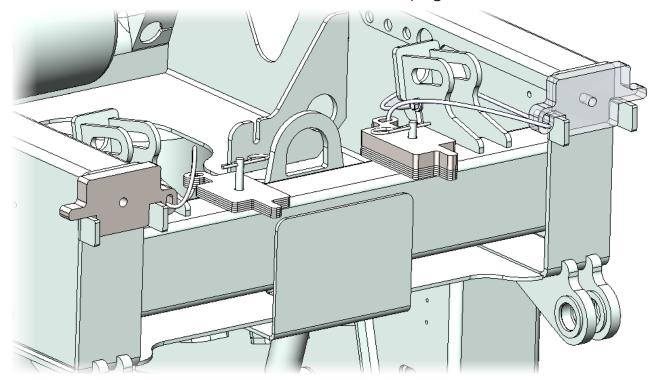
AREFURB APARTS AFINANCE

Below are instructions for adding the tethered shim kit for Pin on and Flip axles.

• Remove the existing shim kit shown below.



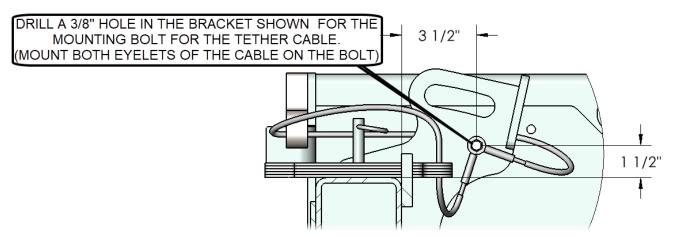
• Install new tethered shims as indicated on the next page.



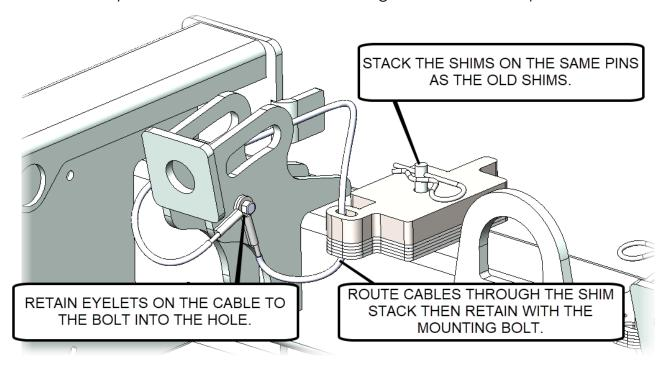


AREFURB APARTS AFINANCE

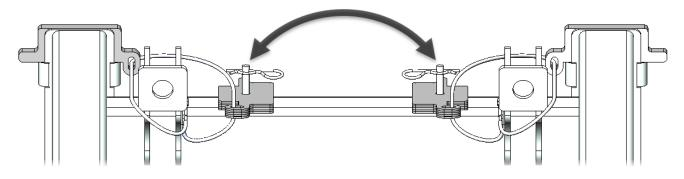
Drill a hole as shown below to mount the bolt for the cable.



- Stack the shims on the previous pins.
- Route the cables through the shim stack.
- Retain with eyelets of the cable to the mounting bolt into the hole previous drilled.



• Repeat the above process on both sides of the unit.



Phone: (800) 843-3324 I trailking.com