

# Volvo Car Customer Service QB Instruction VCC-521069-1

Title	Fuse	Page	1 (5)
Action	Replacement	Operation number:	97766-2

Issue	Date	Reason
1	2021-05	First issue

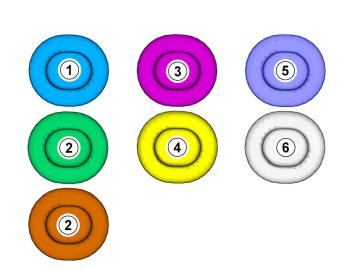
### **Affected vehicles**

Model year	Model
2019, 2020	S60 (19-)
2019, 2020	S90 (17-)
2019, 2020	S90L
2019, 2020	V60 (19-)
2019, 2020	V60 Cross Country
	(19-)
2019, 2020	V90 (17-)
2019, 2020	V90 Cross Country
2019, 2020	XC60 (18-)
2019, 2020	XC90 (16-)

# **Materials**

Materials	Qty.	Part No.	Notes
Fuse	1.0	31346549	

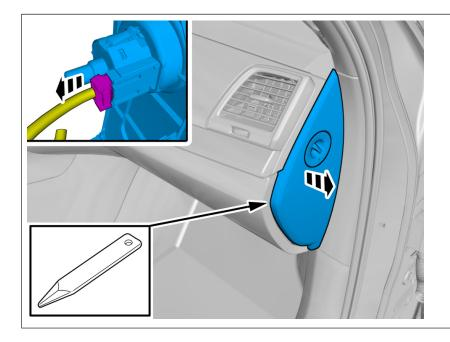
#### **Color symbols**



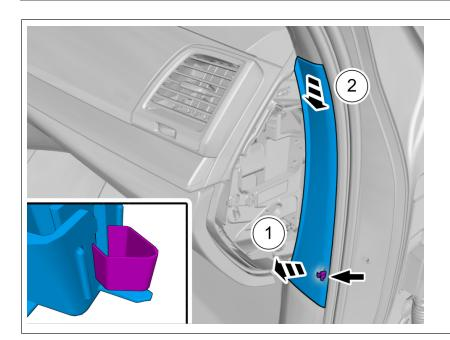
Note! This colour chart displays (in colour print and electronic version) the importance of the different colours used in the images of the method steps.

- Used for focused component, the component with which you will do something.
- 2. Used as extra colors when you need to show or differentiate additional parts.
- Used for attachments that are to be removed/installed. May be screws, clips, connectors, etc.
- 4 . Used when the component is not fully removed from the vehicle but only hung to the side.
- 5. Used for standard tools and special tools.
- 6 . Used as background color for vehicle components.

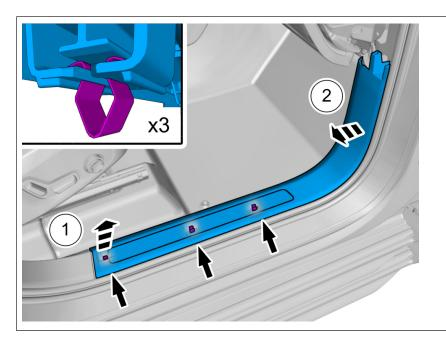
#### Removal



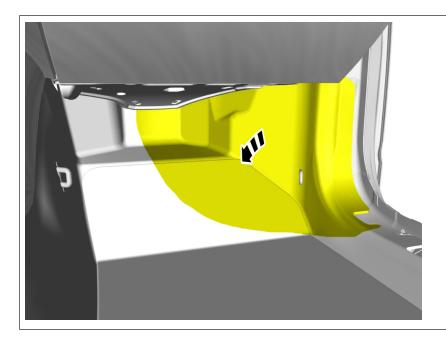
Disconnect the connector. Remove the marked part.



Remove the marked part.

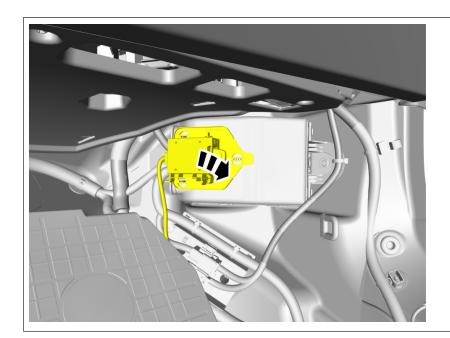


Remove the marked part.



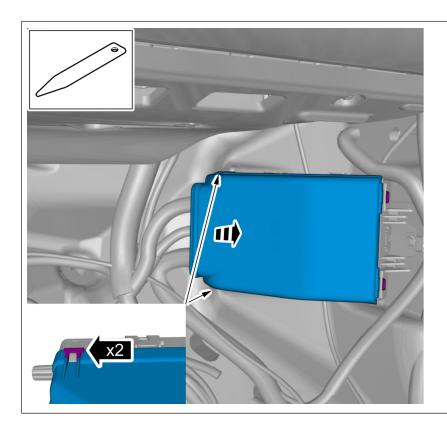
Fold the carpet aside.

# Alternative 1

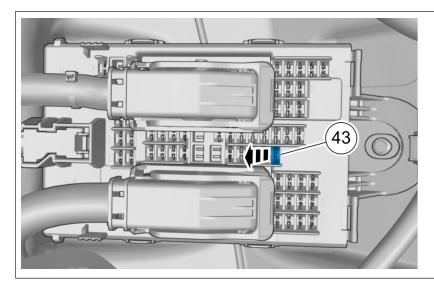


Fold marked part aside.

### All vehicles



Remove the marked part.



Remove the fuse for the fuel pump (FP).

Reinstall the removed parts in reverse order.