TO: Mercedes-Benz Dealer Principals, General Managers, Sales	FROM: Gregory Gunther, Department Manager, Vehicle Compliance
Managers, Service Managers, Parts Managers	and Analysis, Engineering Services
RE: Recall Campaign Launch Notification	
Update MBUX Software – Second Wave (OTA Update)	Date: July 23, 2021
MY19-21 Various Models	

#### **IMPORTANT RECALL CAMPAIGN UPDATE**

Please see the attached documents related to the campaign listed above.

Please note that all customer inquiries should be directed to the Customer Assistance Center at 1-800-FOR-MERCEDES.

Sincerely,

Gregory Gunther

Department Manager, Vehicle Compliance & Analysis

Mercedes-Benz USA, LLC A Daimler AG Company

One Mercedes-Benz Drive Sandy Springs, GA 30328 770.705.0600



Campaign No. :	NHTSA ID	Campaign Desc. :	Update MBUX Software – Second Wave						
2021060021	21V354								
This is to notify you of a Recall Campaign launch regarding updating the MBUX software – second wave - on <u>229,076</u> Model Year ("MY") 2019-2021 A-Class, CLA-Class, CLS-Class, GLA-Class, GLB-Class, GLC-Class, GLE-Class, GLS-Class, and GT-Class (118, 167, 177, 213, 238, 247, 253, 257, 290 platforms, respectively) vehicles. The recall campaign will be visible on the www.safercar.gov website and may generate questions from customers. Affected VINs will be flagged in VMI as "OPEN" on July 23, 2021.									
	Background								
lssue	conditions, the MBUX multimedia system might not start and the display might remain black, or could reboot unintentionally after 50 seconds of initial startup. Accordingly, the rearview camera image might not be displayed or the display might be interrupted which could increase the risk of a crash or injury.								
What We're Doing	multim based o	MBUSA will conduct a voluntary recall. An over-the-air update ("OTA") will update the software of the MBUX multimedia system on the affected vehicles. No dealer action is needed. This recall will be launched in waves based on the subscription status of the vehicle.							
Parts Parts are not required for repair. The recall remedy is available as an over-the-air update.									
Vehicles Affected									
Vehicle Model Year(s)	2019-2	2019-2021							
Vehicle Model	A-Class	s, CLA-Class, CLS-Class, E-Cla	ass, GLA-Class, GLB-Class, GLC-Class, GLE-Class, GLS-Class, GT-Class						
Vehicle Populations									
<b>Total Recall Populatio</b>	Total Recall Population 229,076 - Second Wave Only (OTA update)								
Total Vehicles in Deal	<b>er</b> 0								
Inventory									
Given this notice, it is <u>a violation of Federal law</u> for a dealer to sell or lease any <u>new</u> MY19-21 A-Class, CLA-Class, CLS-Class, E-Class, GLA-Class, GLB-Class, GLC-Class, GLE-Class, GLS-Class, GT-Class vehicles in dealer inventory covered by this notification until the vehicle has been repaired. Once the remedy is available, the vehicles will be flagged as "OPEN" and Work Instructions will be available in Star TekInfo Once the repair is complete, the vehicle may be sold or leased.									
process, please check for other repair measures which might be applicable to the vehicle(s).									
Additionally, given this notice, it is <u>a violation of Federal Law for car rental companies</u> to rent new MY19-21 A-Class, CLA-Class, CLS-Class, E-Class, GLA-Class, GLB-Class, GLC-Class, GLE-Class, GLS-Class, GT-Class vehicles covered by this notification until the vehicle has been repaired.									
		Next St	eps/Notes						
Customer Notification Timeline	Custon	ner letters will be mailed appr	oximately around the time of the launch of Wave 2.						

Mercedes-Benz USA, LLC A Daimler AG Company



### News Channel Update

### Vehicle Compliance & Analysis

AOMS/SOMS AOMs – This recall may generate questions from your dealers. Please forward this notice to you ASAP. Please note: No Dealer Action Needed			
Rental Fleet Partners This recall may affect vehicles in your fleet. Please contact your respective MBUSA fleet representation			
further information and next steps.			

While we regret any inconvenience this may cause, MBUSA is determined to maintain a high level of vehicle quality and customer satisfaction. Please refer all customer inquiries to the Customer Assistance Center at 1-800-FOR-MERCEDES.

Mercedes-Benz USA, LLC

A Daimler AG Company



# No Service Action is required by the Dealer for this Campaign

Over-the-Air ("OTA") Updates are performed remotely and do not require a dealer visit. Customers can continue to drive their vehicles. If the vehicle has not been driven in four or more weeks – we suggest that the ignition be cycled once to initialize the process, sufficient battery voltage may be required for the software update to be initialized.

Please read further to understand:

- A. In-Vehicle MBUX Update via OTA
- B. Dealer instructions to verify a successful OTA
- C. No Submission of Warranty Claims

#### A. In-Vehicle MBUX Update via OTA

The customer will be required to accept the software update within the MBUX settings (see screen shots below).

The following is the process the customer will be prompted to follow if action is required. Please note this process will require the vehicle to be turned off for approximately 10-15 minutes for the update to complete (Figure 6). The prompt for the software update is shown in figures 1-14.



### Vehicle Compliance & Analysis

 The MBUX may prompt the driver to start the software update process at key ON. Additionally the driver can access the software update menu by selecting the Home icon (upper left)→Settings→System→Software Update (Figure 1). There will be a Software update "MBUX Software Update"

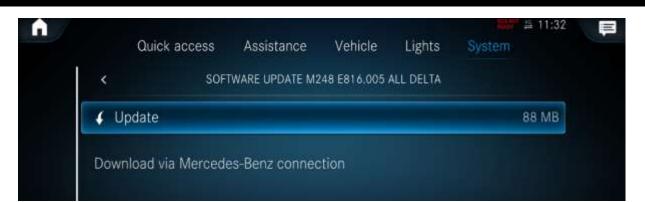
	Quick Access	Assistance Sof	Vehicle TWARE UPDATE	Light	u = ⊨9 u System 0	aat 09:5 peral
Au	tomatic Online L	Jpdate	100			
	MBUX Softwa	are Update		In	stallation 10 %	
					SDS WO	<sup>t</sup> ≝ 11
	Quick access	Assistance	Vehicle	Lights	System	

(Figure 1 – Software Update Available)

2. No action is needed for the download (Figure 2-4). Once the download is complete, please review the system message directing the driver to place the transmission into park and then switch the ignition to OFF (Figure 5). This will allow the driver to continue to the terms and conditions message. (Figure 6-11).

Mercedes-Benz USA, LLC A Daimler AG Company One Mercedes-Benz Drive Sandy Springs, GA 30328 770.705.0600

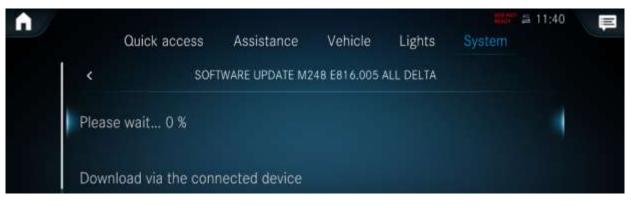




#### (Figure 2 - Update)

<	SOF	TWARE UPDATE M2	248 E816.005	ALL DELTA		0
	501			and the second se		
× (	Cancel			Downk	bading 23/	/88 M

#### (Figure 3 - Downloading of Update)

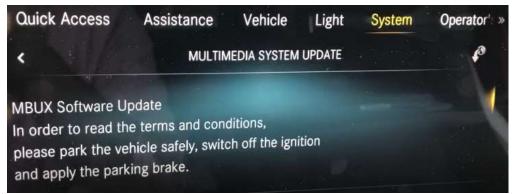


(Figure 4 – Downloading of update part 2)

3. Continue to read the terms and conditions (Figure 5).

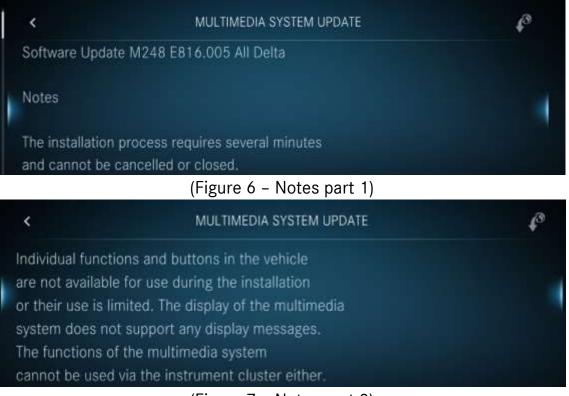







(Figure 5 – Park vehicle safely, switch off the ignition and apply the parking brake)

4. The terms and conditions (Figures  $6 \rightarrow 11$ ).



(Figure 7 – Notes part 2)





<

<

### News Channel Update Vehicle Compliance & Analysis

### MULTIMEDIA SYSTEM UPDATE In the unlikely event of a technical error during installation, functional restrictions of the multimedia system and the above-mentioned functions may persist and make it necessary to consult a workshop.

#### (Figure 8 – Notes part 3)

#### MULTIMEDIA SYSTEM UPDATE

During installation of this update, the multimedia system is not available. This especially includes systems such as the navigation system, telephone, reversing camera, 360° camera, Active Parking Assist, Remote Parking Assist, PARKTRONIC and the switch for DYNAMIC SELECT. There is an increased risk of an accident.

A Daimler AG Company

#### (Figure 9 – Notes part 4)

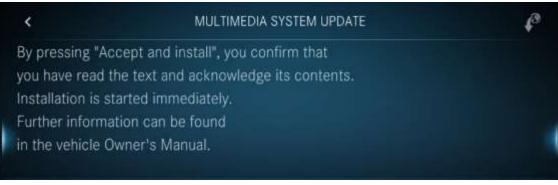


(Figure 10 – Notes part 5)

Mercedes-Benz USA, LLC

Sandy Springs, GA 30328 One Mercedes-Benz Drive 770.705.0600





(Figure 11 – Notes part 6)

5. Scroll to the end of the terms and conditions and if you agree, (Figure 12) select "Accept and install." The head unit will now turn off and update automatically. Once updated, the headunit will automatically restart. This process may take up to 10-15 minutes to complete.

#### IMPORTANT: As mentioned in the terms and conditions, do not operate the vehicle.

<	MULTIMEDIA SYSTEM UPDATE	P
Accept and install		
Information		
Later		

#### (Figure 12 – Accept and Install)

6. Select "Information" to review more information about the recall OTA update (Figure 13).



#### (Figure 13 - Information MBUX SOFTWARE UPDATE)

Mercedes-Benz USA, LLC A Daimler AG Company One Mercedes-Benz Drive Sandy Springs, GA 30328 770.705.0600



7. Once the MBUX head-unit finishes installing you will see the "Activated" notice (Figure 14).



(Figure 14 - Software Update Activated)

Mercedes-Benz USA, LLC

One Mercedes-Benz Drive Sandy Springs, GA 30328 770.705.0600

A Daimler AG Company



B. **Dealer instructions to verify a successful OTA update:** Helpful information for you and your customers on how to check for successful update.

Once the OTA update is successful, the vehicle will be closed on a weekly basis starting 7/31 in VMI. However, for real time info, please see the following example to check in VeDoc or alternatively on the Mercedes Me App.

1) **Dealer** can alternatively check VeDoc (Figure 15 and Table 1).

- a. A VIN can be searched via VeDoc (Figure 15, A).
- b. Click HU Head Unit Control unit (Figure 15, B).
- c. Check Object Number (Figure 15, C) with Table 1.
- d. If the Object matches with Table 1 than the OTA was successful.

Vehicle Identification no. (FIN) WHM 247747 5J 112144 A		Search	Vehicle dentification ro	e grift or Ville	1}				() () ()	S. Beard
	SAA running Sentrot units Print inda-	Th	VPD data	Serial n		s stadienia	Certificati		 Prigatio	Sales dati n His
Designation	Midel Drope	mm n Sha	r Ver Hardeens o		ABE	SC Ser	Senar number	U.	0	. Stein
SEAT-D Sitzateuergeräll Fehrer	SEAT SEAT				4	R D		1		The statement
SEAT-P Sitzsteuergerät Beitakrer	BEAT SEAT				1	2		9		-001#
	EZS1				9	8 8	80001030250235			Add cents
NLC Hardware	ALC2	Contraction of the second			8	8 9		M		ant
ARWT Automatische Rückwerdter	PTCM					×		(M)		101
PC Gavinal Powertrate Controller	CPC_				4		00000111079E1	1.000	Π.	Courdrol as
IPS Stealingeritt elektrische Lenkung		APA3 EPS			4	U.	3479015200000			Datain
SP Elektrosectes Standatsprogramm SSG Gematia-Standarportal	ESPI	PDCT TCM			H.	× ×	17790100040000	1.000		- northol or
155 Gemeter-Stearge at	IIFAZ				14	N.		Mi .		Att
HU Head Unt B	HEAD HUS	laui	147 905 00 00		v	V V	NUMPERSONAL PROPERTY.	10		Bastana.
formers - Controlling	VPDP. HERK		M Hare 247 901 72 02		~	V V		1. C.		
I Knithinstrument	C177		247 901 23 02		8					Tasette
GA-V Blanabedamenheit vome	HVAC	And the second se			H	8 5	0.0000000000000000000000000000000000000	E.		" setting the
LRE Leokadelektronki	VPDP, SWSF	Contraction of the second			4	a		8		Alt
Internet of the selected control and	and the state of t				100			1.00	100	- sampeos
Offeet number Bofferare (the BCN)	Factory SCN	California I	esignation				khert fleaters hered	and the	111	- Reverse
147 993 74 02 * 2479024506			esignation shelibe digital audio rade	o sustairs			TROPODCE			- Contraction
147 993 75 82	the second secon	- Contract of	and a star instantion						11	Unior
247 963.81.01										in an and
N/ 904 29 00 C										. Arrists

(Figure 15 – VeDoc example. A – VIN, B – HU Head Unit, C – Object Number)

Table 1					
Part	Object Number				
SW Head Unit	A2479042900				

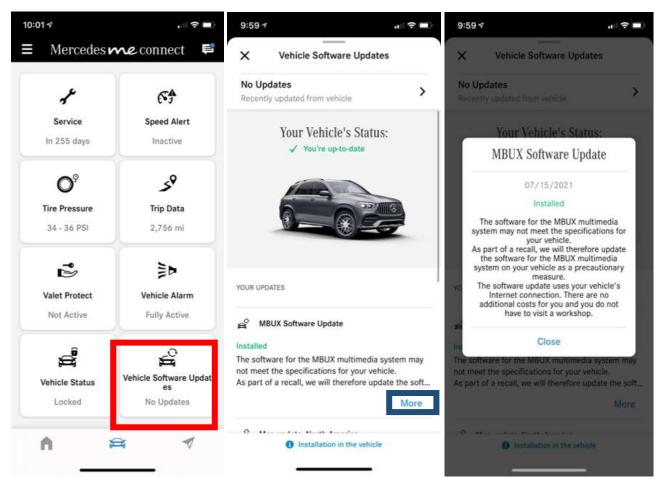
Mercedes-Benz USA, LLC A Daimler AG Company



### Mercedes Me Connect App

2) **Customers** can alternatively check the status of the update in the vehicle by going to the menu mentioned in (Section A - Figure 6) or check the Mercedes-Me Connect App on Android or Apple (Figure 16).

- a. Click the vehicle icon (bottom middle) on the home screen of the MMe Connect App.
- b. Click "Vehicle Software Updates" (red box Figure 16, A).
- c. Status is shown in (Figure 16, B).
- d. Customers can click more in Figure 16 blue box to display additional information and date of software installation (Figure 16, C).



B С A (Figure 16 – Mercedes Me Connect Vehicle Software Updates A, B, C)





### C. Information Regarding Warranty Submissions

NO CLAIM TO BE SUBMITTED FOR THIS CAMPAIGN! If submitting claims for other lines on same RO, EVA may give the following error: 573 Open recall campaign found. Damage code; <1s> (Figure 17).

573 <u>Open recall campaign found, damage code: <1s>.</u> (Figure 17 – Error message)

Please confirm error with the following text: OTA update. No update from dealer required.

Mercedes-Benz USA, LLC

One Mercedes-Benz Drive Sandy Springs, GA 30328 770.705.0600

A Daimler AG Company

