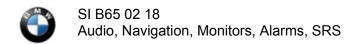
TIS Service Bulletin Page 1 of 4



January 2018 **Technical Service** 

# **RECALL 18V-030: PASSENGER'S FRONT AIR BAG**

New information provided by this revision is preceded by this symbol viparting.



Please perform the procedure outlined in this Service Information on all affected vehicles before customer delivery. In the event the customer has already taken delivery of the vehicle, please perform the procedure the next time the vehicle is in the shop.

This Service Information bulletin replaces SI B65 02 18 dated January 2018

#### What's New:

Repair Information added

#### MODEL

E70 (X5 incl. M)	E70 (X5 Diesel)	E71 (X6 incl. M)
------------------	-----------------	------------------

# UPDATE! SITUATION

BMW Group is conducting a Voluntary Safety Recall (effective January 9, 2018) on Model Year 2007-2013 X5 and X6 SAV vehicles that are equipped with non-desiccated Takata inflators. These vehicles are also affected by an earlier Takata-related recall for the driver's front air bag (16V-071) and will now need both driver and passenger air bags replaced.

Approximately 41,808 vehicles are affected by this recall. This is an expansion to the previously announced recalls 16V-364 and 17V-020.

Affected vehicles will show the campaign as "Open" when checked either in Warranty Vehicle Inquiry, AIR or ISPA Next with the description: 0072930100 B650218 Recall: Passenger Air Bag

This is an industry-wide safety recall involving passenger's front air bag modules. BMW is committed to helping you manage this recall campaign in the least disruptive fashion.

Owners will be notified by First Class mail about the Recall and will be instructed to bring their vehicles in for a free repair when parts are available.

To assist you with customer concerns, please reference the attached Q&A.

## AFFECTED VEHICLES

	18V-030 ~ 42,000 vehicles Defect code 0072930100		
Series/Model	Production Dates		
E70 (X5 SAV, incl. M)	Sept 2006 – June 2013		
E70 (X5 SAV diesel)	Mar 2008 – Mar 2010		
E71 (X6 SAC incl. M)	Oct 2008 – Mar 2013		

TIS Service Bulletin Page 2 of 4



Replace the passenger's front air bag assembly.

## **PROCEDURE**

Please record exterior cosmetic condition of dashboard cover on the Repair Order prior to any repair.


Follow ISTA Repair Instructions for removal/installation of air bag assembly:

REP 72 12 000 – Removing and installing or replacing air bag module on passenger side

In addition to the repair instructions and to assist you in performing this repair, refer to a step by step video on how to remove the air bag from the vehicle.

• tinyurl.com/V650117

Before installing the replacement part, the new air bag module's serial number must be documented by the technician on the repair order so it can also be entered into the warranty claim's comment section.



The dash cover and center console have sharp edges that can cut into the dashboard or seat during removal. Take precautions to prevent contact that can damage the interior.

After installation of the air bag, if there are any noises during the road test:

- Check whether the dashboard is installed correctly. Indications of an installation problem include: Uneven gaps around the dashboard, excessive gaps, and contact between the windscreen and dashboard.
- Follow Non Electrical Diagnosis (NED) Test Plan to repair the noise(s). The NED test plan can be found under the Function Structure tab, 03 Body, 01 Noise, Instrument board and center console interference noise: ABL-DIT-B65116 E70MECH1

This test plan will show different countermeasures for noise(s) based on the location of the noise.

# **PARTS INFORMATION**

Please monitor the Parts Matrix and DCS messages for the parts ordering procedure.

Part Number	Description	Quantity
72 12 6 995 901	Air Bag Passenger Front (Final repair part)	1
07 11 9 905 949	Hex Hut M6	8

Note: Only request and invoice the applicable part number specified and listed in this Service Information bulletin. Performing a part number look-up in ETK/EPC by VIN or model will result with the

TIS Service Bulletin Page 3 of 4

#### wrong part being invoiced.

# **UPDATED** PARTS RETENTION

The parts replaced to perform and submit for this Recall repair procedure are the property of BMW NA.

Your center is responsible for the proper identification, storage and documentation of these parts. They must be held in a secure retention area until notification of claim payment is made by BMW NA through DCSnet.

Upon claim payment, a DCSnet part return tag will be generated for the driver's front air bag module with special handling instructions.

Please DO NOT return these recalled air bag modules directly to Lightning Resources or the WPRC.

Inflatable air bags are classified as dangerous goods by the Department of Transportation (DOT) and require special preparation, packing and labeling for transport.

Your center is responsible for following all rules and regulations that apply to shipping dangerous goods as described in the attachment.

A shipping procedure has been created for returning the replaced air bag modules directly to Takata. There is also a procedure available for "Bulk Shipping 15 or more air bag modules" at one time to Takata.

These procedures are contained in the "Part Return Program Instructions" and "Bulk Ship" PDF attachments to this bulletin; please read both of them. Effective immediately, please use the following email address when scheduling bulk shipment returns to Takata:

SCTakataRestraints\_International@XPO.com

The parts are to be packaged in the same packaging that the new part arrived in for shipment back to Takata.

The returns pickup schedule is every two weeks (bi-weekly)

# **WARRANTY INFORMATION**

Reimbursement for this Recall will be via normal claim entry utilizing the information below:

Defect Code	0072930100	
Labor Operation:	Labor Allowance:	Description:
00 65 267	34 FRU	Replace the front passenger air bag module (Main work)
Or:		
00 65 935	32 FRU	Replace the front passenger air bag module (Plus work)
And, when applicable		
00 65 936	2 FRU	Additional work for vehicles with the rear entertainment (DVD) system (SA 6FF)

To determine which defect code should be used for a specific VIN, please enter the VIN in to AIR (1), or use the key reader/ISPA Light application. Additionally, the defect code that applies to each VIN is displayed in the Warranty Vehicle Inquiry (2).

TIS Service Bulletin Page 4 of 4

- 1. The defect code is listed under the title "campaign number"
- 2. The defect code is listed under the title "campaign code"

The serial number of the new air bag module must be entered as in the comment field of the warranty application. The claim will be rejected if the serial number is missing from the warranty claim.

And, as applicable:

#### **Alternative Mobility Solution (AMS)**

This Recall repair qualifies for Alternative Mobility Solution (AMS) expense reimbursement, claim this item under the Defect Code noted above as follows:

Sublet Code 2 - Itemize the AMS sublet amount on the repair order and in the claim comment section.

Please refer to SI B01 29 16 for additional information.

#### Reimbursement of Prior Customer-Pay Repairs (TREAD Act)

For this Safety Recall, prior repair reimbursement requests are not likely. Typically, a customer would have their air bag module replaced because it deployed as a result of an accident. In these cases, either an insurance company or the customer themselves pays for accident-related air bag module replacements. These cases are not covered by this recall and are not entitled to be reimbursed.

Posted: Tuesday, January 23, 2018

# **ATTACHMENTS**

View PDF attachment REP 72 12 000.

View PDF attachment **B650218 Parts\_Return\_Program\_Instructions**.

View PDF attachment **B650218 Parts Bulk Ship Return**.

View PDF attachment **B650218\_18V-030\_QA\_9Jan2018**.

View PDF attachment **B650218 Recall Notice**.

[ Copyright ©2018 BMW of North America, Inc. ]

## SAFETY RECALL NOTICE

To: All Center Operators, Sales Managers, Service Manager, Parts Manager and Warranty Processor

RE: Recall 18V-030: Passenger's Front Air Bag B65 02 18

BMW Group is conducting a Voluntary Safety Recall (effective January 9, 2018) on Model Year 2007-2013 X5 and X6 SAV vehicles that are equipped with non-desiccated Takata inflators.

Owners will be notified by First Class mail about the Recall and will be instructed to bring their vehicles in for a free repair when parts are available.

Please be reminded that it is a violation of federal law (The Safety Act) for you to sell, lease or deliver any new motor vehicle covered by this notification until the recall repair has been performed. This means that centers may not legally deliver new motor vehicles to consumers until they are fixed or use/sell replacement equipment/parts subject to this recall. Note also that substantial civil penalties apply to violations of the Safety Act.

Also, you should not sell, lease or deliver any Certified Pre-Owned or used vehicles subject to a safety recall until the repair is completed.

Please follow any special instructions that we provide to you for the return or disposition of recall parts.

We appreciate all your assistance with this Recall.

# BMW X5 SAV and X6 SAC Model Year 2007 - 2013

# Passenger's Front Air Bag Module Safety Recall 18V-030

Last updated: 1/9/2018

#### Q1. Which models are included in this Safety Recall Campaign?

Included are approximately 41,808 vehicles, with approximate volumes and production dates as noted below.

<u>Series</u>	<u>Model</u>	Model Year	Approx. Volume	Production Dates
E70	X5 SAV (incl. M)	2007 – 2013	33,002	Sept 2006 – June 2013
E70	X5 SAV (diesel)	2009 – 2010	4,900	Mar 2008 – Mar 2010
E71	X6 SAC (incl. M)	2009 – 2013	3,906	Oct 2008 – Mar 2013

#### Q2. Which inflator is affected?

This recall campaign involves the Takata PSPI-2 inflator.

#### Q3. Why are other X5 and X6 vehicles not included?

The vehicles included in this recall are Model Year 2013 and older for Zone A, Model Year 2010 and older for Zone B, and Model Year 2009 and older for Zone C. See geographic areas by zone in Q13/14 response. Some X5 and X6 vehicles are already included in recalls 16V-364 and 17V-020 and others will be recalled at a later date per the NHTSA guidelines.

#### Q4. What is the fix?

The passenger's front air bag module will be replaced.

#### Q5. How long will the repair take?

This <u>FREE</u> repair may take approximately four hours; however, additional time may be required depending upon your BMW center's schedule.

#### Q6. How will I be notified of this recall?

You will receive a <u>letter in March</u> via First Class mail, advising you of this recall. To ensure BMW of North America, LLC has your most recent contact and vehicle information, please register your vehicle at <a href="http://www.bmwusa.com/myBMW">http://www.bmwusa.com/myBMW</a>. Registration is free, and will give you access to factory initiated campaigns and other information specific to your BMW vehicle.

## Q7. Do I have to wait for my letter to have my vehicle serviced?

Yes. We are in the process of implementing this program to ensure that the necessary parts, tools and procedures are **available**, prior to contacting you to schedule your vehicle to have this safety recall performed. For the latest updates to this recall, please visit <a href="www.bmwusa.com/recall">www.bmwusa.com/recall</a>.

#### Q1. Will BMW give me a loaner vehicle until a repair part is available?

If you request a loaner vehicle and replacement parts are not available, BMW has authorized its Centers to assist customers with their alternate transportation needs.

#### Q8. Is the driver's front air bag in my vehicle affected by a recall?

You can check for open recalls by entering your vehicle identification number (VIN) at <a href="www.bmwusa.com/recall">www.bmwusa.com/recall</a> and download a sample owner notification letter and Q&A if your VIN is affected. You can also call or visit your local BMW center's service department.

#### Q9. Why is this Recall just coming out now, I just had my Drivers Airbag recall performed?

The recall schedule is following guidelines published by NHTSA in the May 2016 Takata Recall Amendment.

# BMW X5 SAV and X6 SAC Model Year 2007 - 2013 Passenger's Front Air Bag Module Safety Recall 18V-030

Last updated: 1/9/2018

#### **General Takata Questions**

#### Q1. What is the specific concern?

Takata's investigation to date indicates that exposure to certain environmental conditions (several years of exposure to persistent conditions of high absolute humidity) could lead to over-aggressive combustion in the event of air bag deployment.

#### Q2. What is desiccant?

Put simply, desiccant is a substance with properties that enable it to soak up water vapor from the air surrounding it.

## Q3. Why are other BMW models not included?

Other vehicles have frontal air bags that were produced with different inflators.

#### Q4. What can happen as a result of this issue?

In a crash where air bag system deployment occurs, the air bag inflator housing may rupture. In the event of an inflator rupture, metal fragments could pass through the air bag cushion material, which may result in injury or death to vehicle occupants.

#### Q5. Is it possible to find out whether the problem exists in my car?

No. There is no way to detect if your BMW might have an air bag inflator potentially at risk of rupturing upon deployment in an accident.

#### Q6. How did BMW become aware of this issue?

BMW became aware of this issue from Takata (the air bag module supplier) and NHTSA.

#### Q7. Can I continue to drive my vehicle?

Yes. Vehicles equipped with air bags, save lives and reduce injuries. The vast majority of Takata air bags will perform as expected. When you receive a letter asking you to have this service performed by an authorized BMW center, please do so as soon as possible. If you are not the only driver of this vehicle, please advise all other drivers of this important information.

# Q8. I did not receive a letter from BMW regarding my vehicle. How can I find out if my BMW is included in this recall?

You can check for open recalls a few different ways. You can check for open recalls by entering your vehicle identification number (VIN) at <a href="https://www.bmwusa.com/recall and">www.bmwusa.com/recall and</a> download a sample owner notification letter and Q&A if your VIN is affected. You can also call or visit your local BMW center's service department. Make sure to update your contact information by registering at <a href="http://www.bmwusa.com/myBMW">http://www.bmwusa.com/myBMW</a>.

#### Q9. What if I am not the current owner of this vehicle?

You can update your vehicle ownership information by registering at http://www.bmwusa.com/myBMW.

#### Q10. Will my BMW center deactivate my frontal air bag until it is replaced?

No, NHTSA estimates that frontal air bags saved 2,400 lives in 2014 alone. It is far more likely that if you are involved in a crash that your air bag will perform properly and protect you than it will rupture and cause harm.

# BMW X5 SAV and X6 SAC Model Year 2007 - 2013 Passenger's Front Air Bag Module Safety Recall 18V-030

Last updated: 1/9/2018

# Q11. Am I eligible for reimbursement under the TREAD Act if I previously replaced my passenger's front air bag module?

In this particular recall, reimbursement is likely not applicable, as you would typically have replaced your frontal air bag module as a result of an accident. In that situation, most likely your insurance company paid for the repair. However, in the very unusual (unlikely) scenario that you previously paid to replace the front air bag module "out-of-pocket" upon learning of this possible defect, you may be eligible for reimbursement. Additional information will be provided when BMW mails the letter asking you to make an appointment with an authorized BMW center.

# Q12. I'm not the first owner of this vehicle and am concerned it may have been kept in a high humidity state. What can you tell me?

Any vehicle that was ever registered in hot and humid area as defined by NHTSA is given priority on the list of customers being notified about this recall.

#### Q13. Which states are considered to be high absolute humidity areas?

Alabama, California, Florida, Georgia, Hawaii, Louisiana, Mississippi, South Carolina, Texas, Puerto Rico, American Samoa, Guam, Saipan, and U.S. Virgin Islands.

# Q14. What determines the prioritized locations that are associated with the most at-risk vehicles – and what is the average propellant degradation time in each?

Per the NHTSA website, geographic zones have been established based on the temperature fluctuations and humidity and the exposure time required under those environmental conditions to degrade the propellant to the point where it poses an unreasonable risk to safety. High Absolute Humidity ("HAH") definitions are as follows:

"HAH" or "A"	Time until unsafe propellant degradation is projected between 6-9 years.	
"Non-HAH" or "Non-A"	"Non-A" Covers vehicles that have not been identified by the vehicle manufacturer as having been	
	originally sold or ever registered in the HAH region. This includes Zones B and C.	
"B"	Time until unsafe propellant degradation is projected between 10-15 years.	
"C"	Time until unsafe propellant degradation is projected between 15-20 years.	



B65 02 18: Recall Campaign 18V-030 - Passenger's Air Bag Module

# BMW / MINI BULK SHIPMENT PACKAGE REFERENCE GUIDE

NOTE: The information outlined in this document pertains to dealers within the Contiguous 48 States.

Dealers in Puerto Rico, the Hawaiian Islands, and Alaska **CANNOT** follow the shipping instructions outlined in this document; they **MUST** contact the following Takata USA representative(s) directly, **once every 2 weeks**, for shipping instructions:

- Dealers in Puerto Rico, please contact: <u>Juan.Armstrong@craneww.com</u>
- Dealers in the Hawaiian Islands, please contact: <a href="mailto:Becky.Argyropoulos@craneww.com">Becky.Argyropoulos@craneww.com</a>
  - Please make sure to include the required completed Hawaiian Hazardous Materials Shipping Certificate.
- Dealers in Alaska, please contact: SCTakataRestraints\_International@xpo.com
  - Important: please be aware that there is an underscore (\_) in the above Alaska email address, between the words "Restraints" and "International".
  - Or call the Alaskan Representative; Armando Gonzales at 210-250-5039.

#### 1. Contact Takata:

 Dealers must contact Takata/XPO once every 2 weeks to schedule BULK and SINGLE recall airbag component shipments.

o **Email:** SCFieldAction.14305@xpo.com

Phone: 210-250-5079

- Takata/XPO will select the return type (bulk or single) based on the shipping quantities (LTL or FedEx PRP), and will supply the dealer with the proper shipping documentation.
  - o If Takata instructs you to return the recall airbag components as a **BULK SHIPMENT**, please follow the instructions outlined below.
  - o If Takata instructs you to return the recall airbag components as a SINGLE SHIPMENT, please follow the

#### 2. Stacking:

Place the recall airbag components neatly on a pallet, and securely shrink-wrap them to the pallet.

**Note:** The total height of the pallet and boxes cannot exceed 60 inches.



#### 3. Labeling:

Securely attach the following labels on each side of the shrink-wrapped pallet.

- o Class 9 Label
- UN3268 Safety Device \*
- OVERPACK USED \*

\*You can print these labels on letter size white paper, using Microsoft Word.



#### 4. Questions/Concerns:

For any other questions or concerns, please contact the WPRC: <u>AirbagReturns@bmwna.com</u>

Defect Code: 00 72 93 01 00

Safety Device Return Procedure for Airbag Recall

# \*\*ATTENTION\*\*

**DO NOT** USE THE "1.4 LABEL" **AND DO NOT** FOLLOW ANY INSTRUCTIONS FOUND INSIDE THE REPLACEMENT AIRBAG MODULE'S BOX.

**DISREGARD** THOSE INSTRUCTIONS AND DO NOT RELABEL THE ORIGINAL BOX THAT WILL NOW BE USED FOR RETURNING THE RECALLED AIRBAG.

#### **IMPORTANT**

- As the shipper, your center is responsible for proper packaging and documentation completion.
- The person packaging the airbag(s) must have received the Hazardous Material training per 49CFR 172.702. Those training records must be on file at your center.
- The U.S. Department of Transportation ("DOT") will impose substantial fines and/or penalties on the shipper if the packaging, labeling, or documentation is not properly prepared and the customer's (center) copy of the OP 900PRP form is not kept on file for a minimum of two (2) years.

#### CAMPAIGN DOF – CONTIGUOUS 48 STATE FEDEX GROUND SHIPMENT PREPARATION

As the shipper, you are responsible for proper packing and document completion. The person packaging the module must have received hazardous material training per 49CFR 172.702, and the training records must be on file at your dealership. The U.S. Department of Transportation will impose substantial fines and/or penalties on the shipper if the packaging, labeling, or documentation is not properly prepared and Customer Copy of OP 900PRP form is not kept on file for a minimum of 2 years.

**IMPORTANT:** Do not deploy the safety device. The person packing the used safety device must read and follow the provided instructions.

Dealers must contact Takata/XPO **once every 2 weeks** to schedule **BULK** and **SINGLE** recall airbag component shipments. Takata/XPO will select the return type (bulk or single) based on the shipping quantities (LTL or FedEx PRP), and will supply the dealer with the proper shipping documentation.

Email: scfieldaction.14305@xpo.com

Phone: 210-250-5079

**NOTE:** Dealers in Puerto Rico, the Hawaiian Islands, and Alaska **CANNOT** follow the shipping instructions outlined in this document; they **MUST** contact the following Takata USA representative(s) directly, **once every 2 weeks**, for shipping instructions:

- UPDATE! Dealers in Puerto Rico, please contact: <u>Juan.Armstrong@craneww.com</u>
- Dealers in the Hawaiian Islands, please contact: <u>Becky.Argyropoulos@craneww.com</u> Please make sure to include the required completed Hawaiian Hazardous Materials Shipping Certificate.
- Dealers in Alaska, please contact: SCTakataRestraints\_International@xpo.com
  - Important: please be aware that there is an underscore (\_) in the above Alaska email address, between the words "Restraints" and "International".
  - Or call the Alaskan Representative; Armando Gonzales at 210-250-5039

For any other questions or concerns, please contact the WPRC: <u>AirbagReturns@bmwna.com</u>

# REP-REP-RAE7072-7212000 Removing and installing or replacing airbag module on passenger side, VIN: XXXXXXX

ISTA system version	3.56.21.16873	Data version	R3.56	Programming - data
VIN	XXXXXX	Vehicle	X'/E70/off-road vehicle/X5 4.8i/N62/AUT/US/left-hand drive/2010/03	
Int.lev.works	-	Int.lev. (cur.)	-	Int.lev.(tar.) -
Mileage	0 km			

72 12 000 Removing and installing or replacing airbag

module on passenger side



## Warning!

Read and comply with safety regulations for handling airbag modules and pyrotechnical belt tensioners.


Incorrect handling can activate airbag and cause injury.




## Necessary preliminary tasks:

- Clamp off battery negative lead
- Remove instrument panel trim

Unclip airbag lead with holders (1) from instrument panel.





Unscrew nuts (1).

Installation:

Replace nuts.

Tightening torque <u>72 12 01AZ</u>.

Remove airbag module from instrument panel.