

SERVICE CAMPAIGN BULLETIN

SUBJECT:			No:	SC-15-004REV
POTENTIAL TRANSMISSION SHUDDER/SURGE – SERVICE CAMPAIGN – REVISED				October, 2016
				MODEL: 2016 Outlander
CIRCULATE TO:	[X] GENERAL MANAGER	[X] PARTS MANAGER		[X] TECHNICIAN
[X] SERVICE ADVISOR	[X] SERVICE MANAGER	[X] WARRANTY PROCESSOR [X] SALES MANAGER		[X] SALES MANAGER

This bulletin supercedes SC-15-004, issued December 2015, to provide clarification regarding vehicles covered by both SC-15-004 and SR-16-006 "CVT Hesitation – Safety Recall Campaign." Revisions are italicized and indicated by ◀.

PURPOSE

Certain vehicles with CVT-8 transmissions may exhibit a shudder condition at low speeds (10 – 40 mph), or a surge/flare of engine rpm at higher speeds. This may be caused by a malfunctioning of the CVT's hydraulic pressure control software. In the worst case scenario, with continued driving under these conditions, the CVT belt may become damaged, causing a warning light to turn on.

This campaign bulletin instructs dealers to refer to SR-16-006 to reprogram the CVT-ECU on all affected vehicles. In the rare case that the customer informs the dealer they have experienced a shudder or surge condition, dealers are instructed to reprogram the CVT-ECU, then follow the procedure for shudder/surge condition as outlined in this bulletin.

AFFECTED VEHICLES

Certain 2016 Outlander vehicles with 2.4L engine and CVT-8 transmission built from May 11, 2015 to November 2, 2015.

- If the CVT-ECU was previously reprogrammed as part of SR-16-006 "CVT Hesitation Safety Recall Campaign" and the customer did not inform the dealer that they had experienced a shudder or surge condition, this Service Campaign does not apply. The CVT-ECU reprogramming for SR-16-006 includes all the necessary programming fixes for this Service Campaign.
- If a vehicle has SC-15-004 and SR-16-006 open, and the customer does not inform the dealer that they had experienced a shudder or surge condition, complete SR-16-006 only.
- If a vehicle has SC-15-004 and SR-16-006 open, and in the rare case that the customer informs the dealer that they had experienced a shudder or surge condition, complete SR-16-006 and follow SC-15-004's procedure for shudder/surge condition.

IMPORTANT

To maximize customer satisfaction with the quality of their vehicle, affected new or used inventory vehicles should be remedied before the vehicle is delivered. Dealers must check their inventory vehicles' VINs on the Warranty Superscreen to verify whether the vehicle is involved in this service campaign.

CUSTOMER NOTIFICATIONS

A letter will be sent to all owners of affected vehicles that have not had SC-15-004 and SR-16-006 completed, requesting they schedule an appointment with their local Mitsubishi dealer to have their vehicle remedied. A copy of the customer notification letter appears at the end of this bulletin.

Copyright 2016, Mitsubishi Motors North America, Inc.

Continued

REQUIRED OPERATIONS

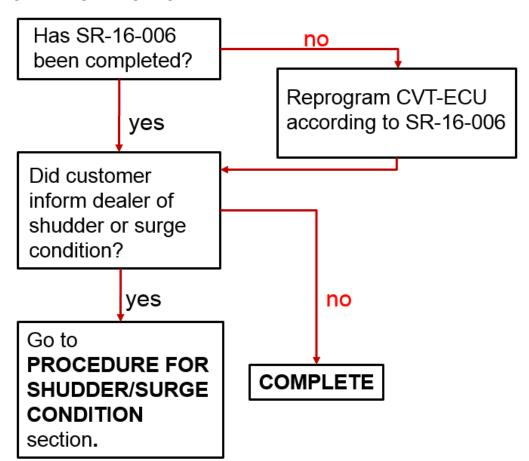
Before starting this campaign procedure, **CHECK THE WARRANTY SUPERSCREEN** to verify if the vehicle is an affected VIN for this campaign and this campaign procedure has not already been completed.

REQUIRED EQUIPMENT

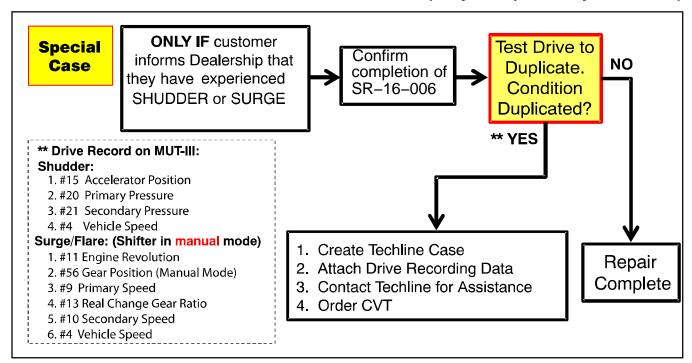
The following equipment is needed to read and erase DTCs from all ECUs:

- VCI (Vehicle Communication Interface) or VCI Lite MB991824 or MB992744V.
- MEDIC Laptop/Tablet with A/C power adapter 520924, or FZG1MK2.
- MUT-III main harness 'A' (blue connector at the DLC end) MB991910 or MB992745V.
- USB 2.0 cable MB991827 or RRAR1MBR—108L.

SERVICE CAMPAIGN FLOW CHART



PROCEDURE FOR SHUDDER/SURGE CONDITION (Only if Reported by Customer)



Follow this procedure ONLY if customer has reported experiencing a shudder or surge condition.

- 1. Verify that the vehicle has been reprogrammed according to SR-16-006.
- 2. Test drive the vehicle to see if the shudder/surge condition can be duplicated.

Refer to **FIGURE 1** and **FIGURE 2**: Setup MUT—III with the applicable Drive Record parameters, then follow the Test Drive procedures to duplicate these conditions.

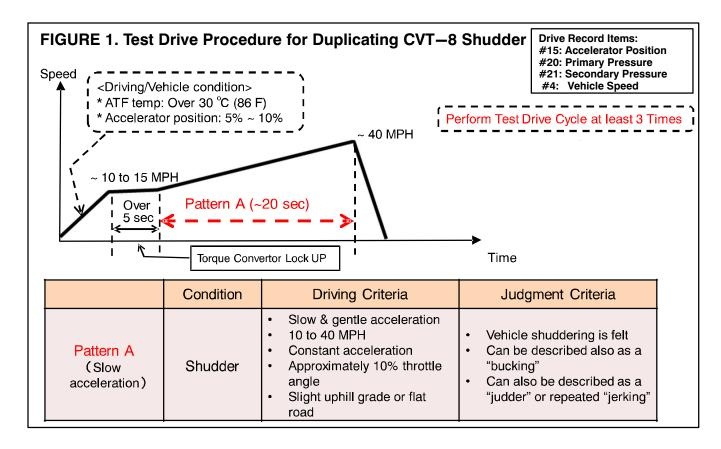
For instructions on setting up Drive Recordings, go to:

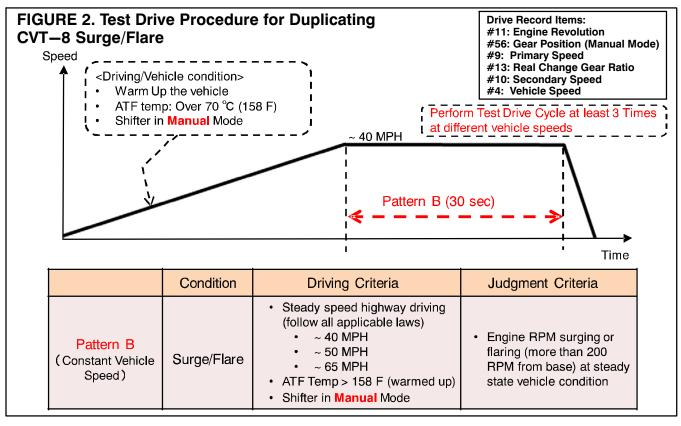
MDL > service > systems > Techline > Techline Videos.

Under "Service Videos" scroll down to "MUT III" and select "MUT III Drive Recorder Setup."



Test drive route should be relatively free from other traffic so you can safely conduct the test and concentrate on vehicle operation and performance. ALWAYS follow all traffic laws and safe driving practices.





- 3. Was the shudder/surge condition duplicated?
 - **YES** Go to step 4.
 - NO Repair is complete. Return vehicle to customer.
- 4. Create a Techline case.
- 5. Attach the following Drive Recording Data from MUT-III to the Techline case.

Shudder		Surge	Surge/Flare		
<u>No.</u>	<u>Description</u>	<u>No.</u>	<u>Description</u>		
15	Accelerator Position	11	Engine Revolution		
20	Primary Pressure	56	Gear Position (Manual Mode)		
21	Secondary Pressure	9	Primary Speed		
4	Vehicle Speed	13	Real Change Gear Ratio		
		10	Secondary Speed		
		4	Vehicle Speed		

- 6. Contact Techline for assistance.
- 7. Order the applicable new CVT-8 transmission assembly.
- 8. Replace the CVT–8 transaxle, flush the external cooler, and perform the CVT ECU coding procedures found in TSB–15–23–001.

PARTS INFORMATION

Use the genuine Mitsubishi Parts listed below:

NOTE: ONLY order a new CVT–8 transmission after completing the "Procedure for Shudder/Surge Condition" in this Service Campaign.

Description	Part Number	Quantity
CVT-8 Transmission Assembly (2WD)	2700A435	1
CVT-8 Transmission Assembly (AWD)	2700A406	1
Transmission Fluid: Mitsubishi Motors Genuine CVTF-J4	MZ320185	7.1 L (7.5 qt)

WARRANTY INFORMATION

CVT-ECU reprogramming must be claimed per SR-16-006 only. If the CVT-ECU was previously reprogrammed as part of SR-16-006 "CVT Hesitation — Safety Recall Campaign" and the customer did not inform the dealer that they had experienced a shudder or surge condition, this Service Campaign does not apply.

There are 3 possible repair scenarios. You may only claim 1.

;	# Repair Procedures		Campaign Operation	Labor Time Allowance
	Verify that SR-16-006 has been performed and perform a test drive per the TSBwhich indicates that the CVT assembly requires replacement.	Refer to TSB	C1513R03	6.5 hrs If the vehicle is a <u>2WD Model</u>
	Verify that SR-16-006 has been performed and perform a test drive per the TSBwhich indicates that the AWD CVT assembly requires replacement. Use only if the vehicle does NOT have S-AWC.	Refer to TSB	C1513R04	7.1 hrs If the vehicle is a AWD Model without S-AWC
,	Verify that SR-16-006 has been performed and perform a test drive per the TSBwhich indicates that the AWD CVT assembly requires replacement. Use only if the vehicle has S-AWC.	Refer to TSB	C1513R05	8.5 hrs If the vehicle is a AWD Model with S-AWC

Warranty/Recall Campaign Claim Information (USA, Puerto Rico)

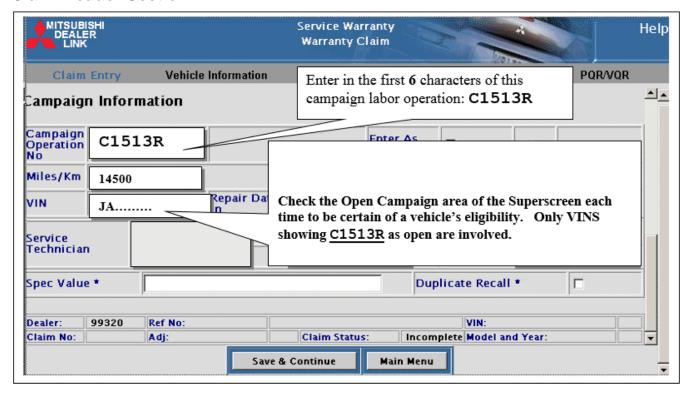
Enter all claims as claim type "C" — Recall/Campaign Claims.

Please follow the campaign instructions when entering each claim in order to select the applicable operation code that correctly matches up with the work that was actually performed. A claim example is provided below.

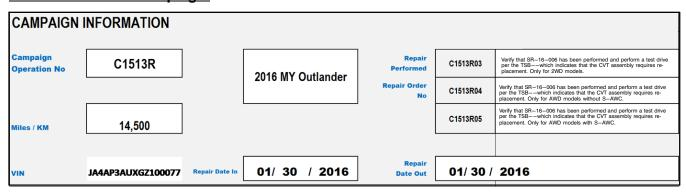
Certain 2016MY Outlanders with 2.4L & CVT-8 Automatic Transmission

Tr	ere are 3 Possible Operations	Labor Operation	Labor Time
1.	'16 MY <u>2WD</u> Outlander – Verify SR–16–006 completion, Test Drive & Replace CVT	C1513R03	6.5 hrs
2.	'16 MY <u>AWD</u> Outlander – Verify SR-16-006 completion, Test Drive & Replace CVT <u>w/o S-AWC</u>	C1513R04	7.1 hrs
3.	'16 MY <u>AWD</u> Outlander – Verify SR–16–006 completion, Test Drive & Replace CVT <u>with S-AWC</u>	C1513R05	8.5 hrs

Claim Header Section:



After entering the required customer data, vehicle data and campaign operation number, hitting the "<u>Save and Continue</u>" button will automatically fill–in several fields. <u>Note: there are 3 possible repair scenarios for this campaign.</u>



Service Campaign Claim Example:

Follow these instructions for this campaign.

Parts:

No parts are needed for the *SR*–16–006 *CVT*–*ECU reprogramming*. If the CVT8 requires replacement, follow the instructions in the TSB. Be sure to check if AWD vehicles have S–AWC, if the CVT had to be replaced.

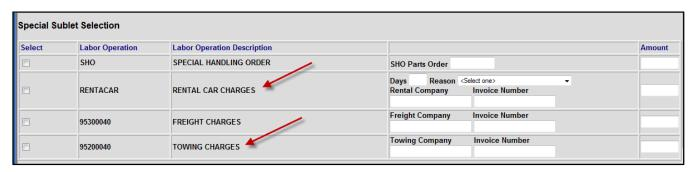
Labor:

The full service campaign labor operation number is one of the 3 numbers shown and the allowed labor times vary. One will be automatically entered as a result of the 'Repair Performed' scenario you first selected from the "Vehicle" page.

	Campaign Number: C1513R	USA and Puerto Rico	
	Campaign Operations - Select from Claim Drop Down M	enu	Labor Times
	Select the repair actually performed and the correspond repair order to be sure you are selecting the correct rep		wn below. Check the
	Repair Descriptions	Operation Scenarios	USA & Puerto Rico
#1	Verify that SR-16-006 has been performed and perform a test drive per the TSBwhich indicates that the CVT assembly requires replacement. Only for 2WD models.	C1513R03	6.5 hrs
#2	Verify that SR-16-006 has been performed and perform a test drive per the TSB—which indicates that the CVT assembly requires replacement. Only for AWD models w/o S-AWC.	C1513R04	7.1 hrs
#3	Verify that SR-16-006 has been performed and perform a test drive per the TSBwhich indicates that the CVT assembly requires replacement. Only for AWD models with S-AWC.	C1513R05	8.5 hrs

Other Charges:

In rare cases, towing and/or a rental car may be necessary. The lower portion of the labor page has the fields that must be filled in if there are such charges.





Mitsubishi Motors North America, Inc.

6400 Katella Avenue Cypress, CA 90630 Telephone: 714-372-6000 www.mitsubishicars.com

AFFECTED VEHICLES MODEL: 2016 Outlander	

Date: October, 2016

Re: Customer Satisfaction Campaign SC-15-004

Dear FIRSTNAME LASTNAME,

This notice applies to your vehicle, _

Mitsubishi Motors strives to build vehicles with the highest level of quality, and continuously improve that quality with every vehicle built. To help assure continued satisfaction with your Mitsubishi vehicle, we are urging that the following product improvement be performed, as soon as possible. Failure to have this campaign timely completed may result in damage to your vehicle's transmission.

Our records indicate that you have not yet responded to previous notification letters for Customer Satisfaction Campaign SC-15-004 and Safety Recall Campaign SR-16-006. Please do so immediately.

Recommended Product Improvement:

Certain vehicles with CVT-8 transmissions may exhibit a shudder condition at low speeds (10 – 40 mph), or a surge/flare of engine rpm at higher speeds. This may be caused by a malfunctioning of the CVT's hydraulic pressure control software. In the worst case scenario, with continued driving under these conditions, the CVT belt may become damaged, causing a warning light to come on. Continued operation under these conditions can eventually cause damage to your vehicle's transmission. A CVT-ECU update is available to address this potential software malfunction.

What your dealer will do:

Your local Mitsubishi dealer will reprogram the CVT-ECU; this repair will take from 0.3 to 0.6 hours to complete. In extreme cases, the transmission may need to be replaced; this repair will take approximately 6.8 to 8.8 hours. However, the dealer may need your vehicle for a longer period of time. Every effort will be made to minimize your inconvenience.

What you should do:

Please contact your local Mitsubishi dealership to schedule an appointment to complete Customer Satisfaction Campaign SC-15-004 and Safety Recall Campaign SR-16-006. The CVT-ECU reprogramming that your Mitsubishi dealership will perform satisfies the requisites of both Customer Service Campaign SC-15-004 and Safety Recall Campaign SR-16-006. Although not required, it is recommended to bring this letter when you take your vehicle into the dealership. If you have any questions regarding this customer satisfaction campaign, please contact us:

Mitsubishi Customer Relations Department P.O. Box 6400 Cypress, CA 90630-0064

Phone 1-888-648-7820

Hours: Monday - Friday 7 a.m. - 4 p.m. Pacific Time

If you have already encountered a problem with the CVT-8 transmission and had it reprogrammed or replaced as a result of this specific condition and have paid for the repair, you may send your original repair order or invoice, and original receipt/proof of payment to the following address for reimbursement consideration:

Mitsubishi Customer Relations Department, P.O. Box 6400, Cypress, CA 90630-0064

We appreciate your prompt attention to this matter, and apologize for any inconvenience.

Sincerely,

Mitsubishi Motors North America, Inc.

C1513R